

# SOFT ROLL UP TRUCK BED COVER

P/N 1118517 Rev C

## WARRANTY

Our company warrants this product to be free of defects in material and workmanship at the time of purchase by the original retail consumer. We disclaim any other warranties, express or implied, including the warranty of fitness for a particular purpose or an intended use. If the product is found to be defective, we may replace or repair the product at our option, when the product is returned prepaid, with the proof of purchase. Alteration to, improper installation, or misuse of this product voids the warranty. Our company's liability is limited to repair or replacement of products found to be defective, and specifically excludes liability for any incidental or consequential loss or damage.

#### ATTENTION!

- 1. Do not place objects on or against cover or framework.
- 2. Do not tie cargo to cover framework.
- Never allow children or pets to occupy pickup box while cover is closed.
- 4. Cover is not airtight. Special care is required to keep cargo clean and dry.
- 5. Fabric cover won't prevent theft of contents inside truck box.
- 6. Cover must be rolled fully open and secured with retainer straps when towing vehicle backwards.
- 7. Opened cover must be secured with both retainer straps when driving vehicle.
- 8. Cover must <u>NEVER</u> be rolled partially open while operating vehicle.
- Cover must be rolled fully open and secured with retainer straps if any part of the truck bed cover is worn or damaged.

## OWNER/USER RESPONSIBILITIES

It is the responsibility of the owner/user to read this manual and comply with the operating procedures. The owner/user is also responsible for inspecting their truck bed cover system, and for having parts repaired or replaced when worn or damaged.

Failure to follow safety instructions and warning labels could result in failure of your cover system and/or personal injury.

#### MESSAGES TO INSTALLER

- Always wear safety glasses and/or other necessary protective equipment when installing your truck bed cover system.
- These instructions are complete for most pickup models.
  Additional instructions are included, if required for your pickup.
  Please read entire manual before installing your truck bed cover system.

#### **COVER MAINTENANCE**

Vinyl cover can be hand washed with mild soap and water or cleaned in a car wash. Thoroughly rinse cover to remove any soap residue. Cover can be treated with any vinyl protectant made for ttruck bed covers. Never use any vinyl conditioners (ie, Armor All®) that contain silicone, petroleum, or citrus based products on your truck bed cover as they may crack and shrink the vinyl.

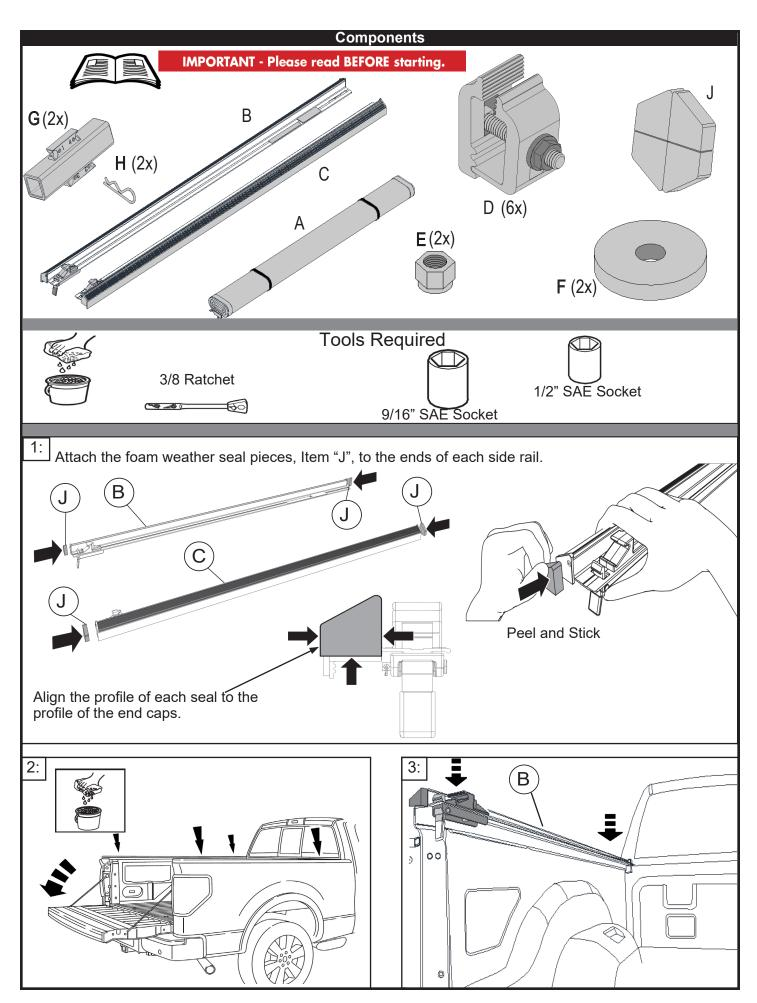
## DIRECT ALL WARRANTY CLAIMS TO:

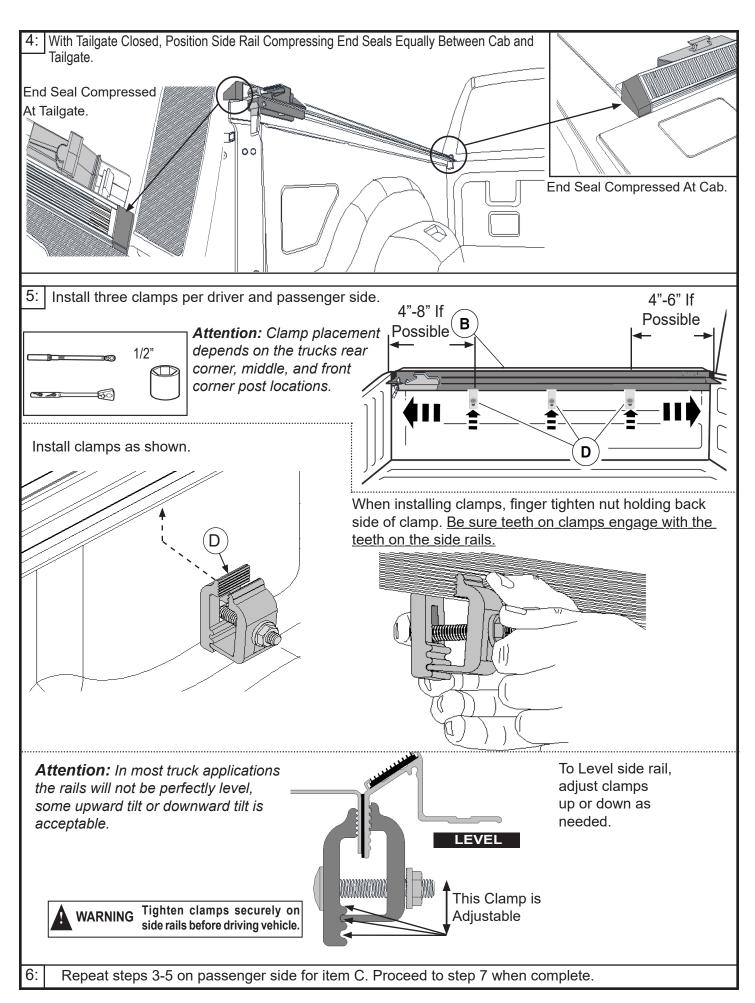
Before returning any item please call 1-800-222-7023 or email:

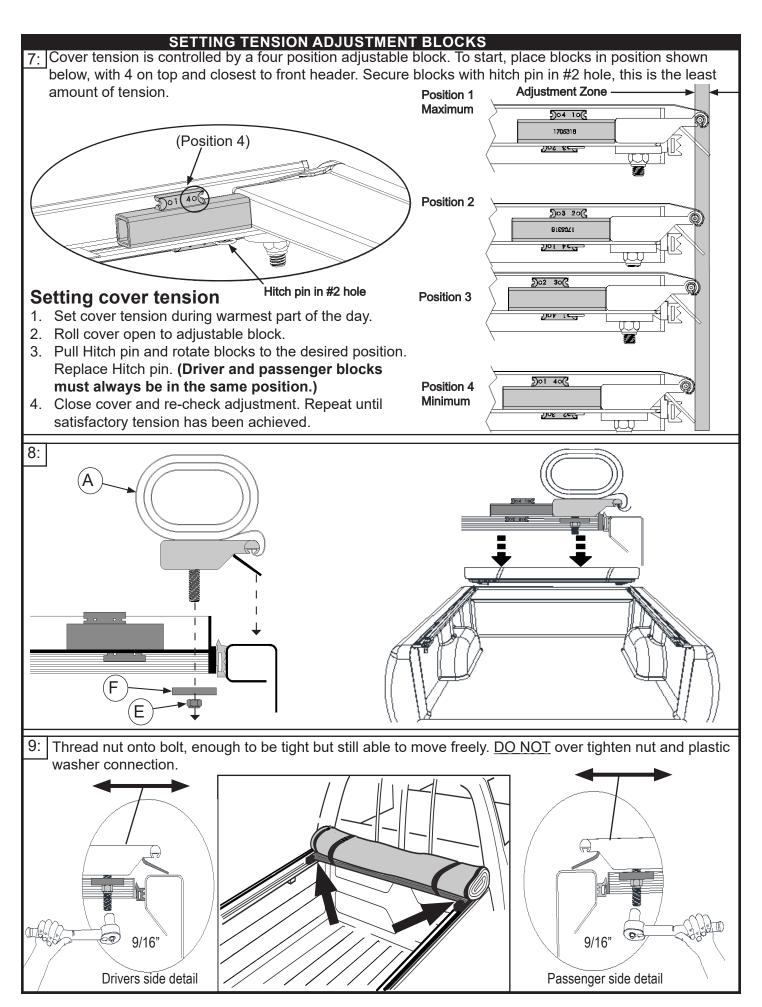
<u>support@roughcountry.com</u> to receive instructions and Return Goods Authorization (RGA) number. Please have your order number and full contact information available, along with the reason for your return.

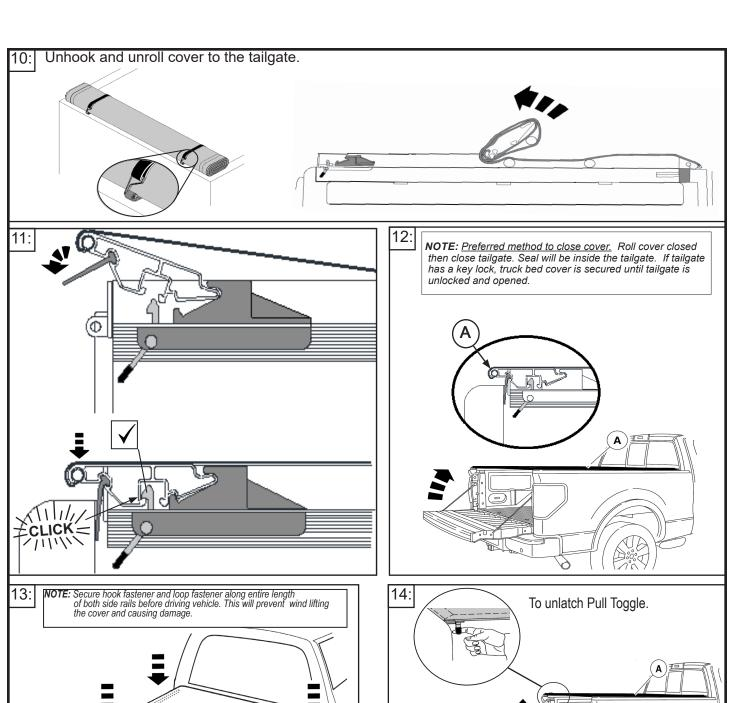
# **↑** WARNING

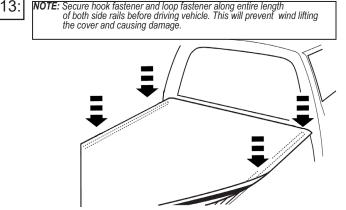
Tighten clamps securely on side rails before driving vehicle, to prevent cover from blowing off.

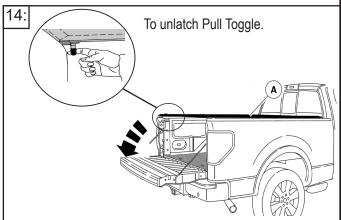


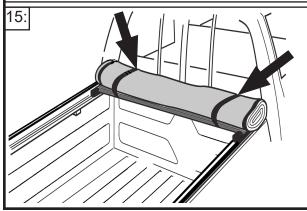












# CAUTION

ROLL COVER TIGHT AND SECURE BOTH RETAINER STRAPS. **DO NOT** STOW COVER AGAINST CAB WINDOW.

To stow cover open roll cover to the front. Secure both hooks **DO NOT** stow cover against cab window.

